
# KOHIMA SCIENCE COLLEGE JOTSOMA, KOHIMA NAGALAND-797002



(AQAR)

(2012-2013)

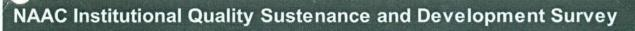
# NUAL QUALITY ASSURANCE REL

Submitted to NATIONAL ASSESSMENT AND ACCREDITATION COUNCIL BENGALURU-560072

## KOHIMA SCIENCE COLLEGE JOTSOMA, KOHIMA NAGALAND-797002

## ANNUAL QUALITY ASSURANCE REPORT (AQAR) (2012-2013)

Submitted to NATIONAL ASSESSMENT AND ACCREDITATION COUNCIL BENGALURU- 560072 2.



Exit this survey

#### 1. Kindly provide the details of the institution

Name of Institution:	Kohima Science College	
Year of Establishment of the Institution:	1961	
Address Line 1:	Phezhu	
Address Line 2:	Jotsoma	
City/Town:	Kohima	
State:	Nagaland	
Postal Code:	797002	
Email Address:	principal_ksc07@rediffmail.com	

#### 2. NAAC Accreditation/ Reaccreditation Details

Year of Accreditation/	2011 (Accreditation)	
Reaccreditation:		
Current Grade:	A	
CGPA:	3.05	

#### 3. Institutional Status

Affiliated Permanent

#### 4. Contact Person Details

Name of Head of Institution:	Dr. Vituo Belho		
Contact Phone:	9436016598		
Email:	principal_ksc07@rediffmail.com		
Website URL:	www.kscj.ac.in		

-

www.surveymonkey.com/s/naaciqac

12 12/14/13	NAAC Institutional Quality Sustenance and Development Survey	
Name of IQAC Co- ordinator	Dr. Sanjay Sharma	
Email:	sanjay_sharma11@r	
	Prev	

Pow ered by **SurveyMonkey** Check out our <u>sample surveys</u> and create your ow n now !

0

## NAAC Institutional Quality Sustenance and Development Survey

Exit this survey

#### SECTION I

2/14/13

This section is related to institutional goals, vision and mission, academic programmes and activities, strategies and action plans for institution building.

#### 5. Number of academic programmes existing (Enter a number; 0 for nil)

Undergraduate (BA/B.Sc./B.Com etc.)	1
Post Graduate (MA/M.Sc./M.Com etc.)	0
Research Programmes (M.Phil/P.hD)	0
Certificate Programmes	1
Professional Programmes (B.Tech/M.Tech/B.Ed/M.Ed/Medicine/Pharmacy/Paramedical/Nursing etc)	0
Other value added programmes	1 /
Any other programme offered (Specify)	0

#### 6. Details on Programme Development (Enter a number; 0 for nil)

New programmes added during the year	0
New programes designed	0
Programes under revision	0
Interdepartmental collaborative programmes	0
Inter institutional collaborative programmes	0
Number of review committee recommendations implemented (Total)	0
Number of NAAC peer team recommendations implemented	03
Number of UGC/any other expert committee recommendations implemented	0
Number of review	0

www.surveymonkey.com/s.aspx?sm=mthPIK1zN2F7W5OL6ATqWbw9VfNP5J7YUdqWh2RUvmA%3d

NAAC Institutional Qua	ty Sustena	ance and	Development	Survey
------------------------	------------	----------	-------------	--------

commendation under		
Number of NAAC peer team recommendations under implementation	02	
Number of UGC/ any other expert committee recommendations under	0	*

## 7. Faculty Details (Enter a number; 0 for nil)

implementation

Total faculty strength required as per norms for all programmes	85
Total faculty on rolls	85
Faculty added during the year	02
Faculty positions vacant	0
Faculty left during the year	02
Total number of visiting faculty	0
Total number of guest faculty	0

## 8. Qualification of Faculty

PhD and Above	25
MPhil	02
Masters	58
Any other (Specify)	0

## 9. Faculty qualification improvement

PhD awarded to existing faculty	1
MPhil awarded to existing faculty	0
Any other degree awarded to existing faculty	0

## 10. Administrative Staff Details (Enter a number; 0 for nil)

Administrative staff	18	
(total sanctioned)		
Administrative staff	18	
(Actual strength)	L	

1413	NAAC Institutional Quality Sustenance and Development Survey
Added during the year of reporting	0
Left during the year	0
Number of posts vacant	0

## 11. Technical Support Staff Details (Enter a number; 0 for nil)

3
3
0
0
0



Pow ered by <u>SurveyMonkey</u> Check out our <u>sample surveys</u> and create your ow n now !

5

10

AAC Institutional Quality Sustenance and Development Survey

 NAAC Institutional Quality Sustenance and Development Survey

 Exit this survey
 4.

#### SECTION II

This section surveys the quality sustenance and development activities during the year taken up by IQAC.

It reflects quality management structure, strategies, and processes which would enhance academic quality of the institution as perceived by faculty, students, alumni, and other stakeholders (social perception of the institution) inline with the vision, mission and goals of the institution.

#### 12. Establishment details

	DD	MM	YYYY)	
Year of	01	05	2008	
establishment of				
IQAC				

#### 13. Composition of IQAC (Enter a number; 0 for nil)

Number of IQAC members	7
Number of Alumni in IQAC	1
Number of Students in IQAC	0
Number of Faculty in IQAC	7
Number of Administrative Staff in IQAC	0
Number of Technical Staff in IQAC	0
Number of Management Representati <i>v</i> es	0
Number of External experts in IQAC	0

12/1-113	NAAC Institutional Quality Sustenance and Development Survey
Stakeholder and	
community representatives	
14. IQAC Meetings	•
Number of IQAC 2 meetings held during the year	

15. Whether Calendar of activities of IQAC formulated for the academic year

Yes 🔻

## 16. IQAC Plans for Development (Enter a number; 0 for nil)

	Number of academic programmes proposed	4	
	Number of value added programmes proposed	6	
	Number of skill oriented programmes proposed	0	
	Number of faculty competency and development programmes proposed	0	
4.7	Number of other staff development programmes proposed	0	
	Number of student mentoring programmes proposed	1	
	Number of co- curricular activities proposed	0	-
	Number of inter departmental cooperative schemes proposed	0	

	r	 1
imber of	1	
mmunity	L	 
tension		
ogrammes		
posed		
	-	 ······
y other	0	

## 17. IQAC Plans for development & Implementation (Enter a number; 0 for nil)

Number of academic programmes implemented	0	
Number of value added programmes implemented	0	
Number of skill oriented programmes implemented	0	
Number of faculty competency and development programmes implemented	0	
Number of other staff development programmes implemented	0	
Number of student mentoring programmes implemented	0	-
Number of co- curricular activities implemented	0	
Number of inter departmental cooperative programs implemented	0	
Number of community extension programmes implemented	1	

NAAC Institutional Quality	y Sustenance and Development Survey
----------------------------	-------------------------------------

Any other
programmes
suggested that are
implemented ·
(Specify)

0

18. IQAC Seminars and Conferences (Enter a number; 0 for nil)

Number of seminars/ conferences/ workshops organized by IQAC within the institution	2
Number of participants from the institution	60
Number of particpants from outside	0
Number of external experts invited	2
Number of external conferences/seminars/ workshops on institutional quality attended	1
Number of events conducted with IQACs of other institutions as collobrative programes	0

19. Did IQAC receive any funding from UGC during the year ?



20. If the response to Qn. 18 is Yes, please provide the amount received from UGC - (Input 0 - if NA/NIL-) Any other source including internal financial support from the management (Specify amount)

Amount Received from UGC	0		
Amount Received from any other	150000		
source including the college management			

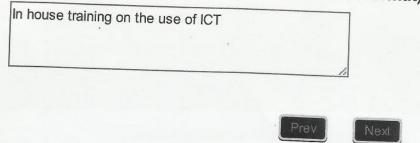
21. Any significant contribution made by IQAC on quality enhancement during

12 113

5

NAAC Institutional Quality Sustenance and Development Survey

current year (Please provide details in bullet format)



Pow ered by <u>SurveyMonkey</u> Check out our <u>sample surveys</u> and create your own now !

-01

## NAAC Institutional Quality Sustenance and Development Survey

				Exit this survey
5.				

#### SECTION III

In this section the events, activities, and outputs in the field of research and academic areas are being surveyed.

#### 22. Academic Programmes

0	
18	
1	
180	
90	
0	
1	
0	
1	

#### 23. Whether any systematic student feedback mechanism is in place ?

Yes 💌

#### 24. Feedback Details (If answer to Question 20 is Yes)

publication in national
peer reviewed journals

Average of impact factor of publications reported

Number of books published

Number of edited books published

Number of books (single authored) published

Number of books (coauthored) published

Numbers of conferences attended by faculty

Number of international conferences attended

Number of national conferences attended

Number of papers presented in conferences

Number of papers presented in international conferences

Number of papers presented in national conferences

Number of conferences organized by the institution

Number of faculty acted as experts resource persons

Number of faculty acted as experts resource persons - international

Number of faculty acted as experts resource persons- national

Number of collaborations with international institutions

Number of collaborations with national institutions

Number of linkages created during the year

1	
1	ŝ
)	
· ·	
	]
)	
14	
2	 
12	
12	 
14	
2	
12	
12	 ]
D	
~	
5	
1	
_	
5	 
2	
3	 
2	 
0	

1

NAAC Institutional	Quality	Sustenance and	d Developme	nt Survey
--------------------	---------	----------------	-------------	-----------

100

## 25. Is feedback for improvement provided to the faculty?



(a)

## 26. Faculty Research, Projects, and Publication details for the year

	Number of major research	1 (Co-PI)
	projects undertaken during <sup>L</sup> the year	
	Number of minor research projects undertaken during the year	2
[	Number of major ongoing projects	3
2	Number of minor ongoing projects	3
2	Number of major projects completed	1
4	Number of minor projects completed	1
	Number of major project proposals submitted for external funding	0
	Number of minor project proposals submitted for external funding	2
	Number of research publications in peer reviewed journals	8
	Number of research publications in international peer reviewed journals	3
	Number of research publications in national peer reviewed journals	5
	Number of research papers accepted for publication in international peer reviewed journals	0
	Number of research papers accepted for	0
w	ww.surveymonkey.com/s.aspx?sm=mthPll	K1zN2F7W5OL6ATqWbw9VfNP5J7YUdqWh2RUvmA%3d

Percentage of courses where student feedback is taken

100

#### 25. Is feedback for improvement provided to the faculty?

Yes 💌

(00)

#### 26. Faculty Research, Projects, and Publication details for the year

	Number of major research projects undertaken during the year	1 (Co-PI)
	Number of minor research projects undertaken during the year	2
-	Number of major ongoing projects	3
2	Number of minor ongoing projects	3
2	Number of major projects completed	1
	Number of minor projects completed	1
)	Number of major project proposals submitted for external funding	0
	Number of minor project proposals submitted for external funding	2
	Number of research publications in peer reviewed journals	8
	Number of research publications in international peer reviewed journals	3
	Number of research publications in national peer reviewed journals	5
	Number of research papers accepted for publication in international peer reviewed journals	0
	Number of research papers accepted for	0

www.surveymonkey.com/s.aspx?sm=mthPIK1zN2F7W5OL6ATqWbw9VfNP5J7YUdqWh2RUvmA%3d

0

12/14/13

NAAC Institutional Quality Sustenance and Development Survey

Total budget for research
for current year as a
percentage of total
institution budget

Amount of external research funding received in the year

Number of patents received in the year

Number of patents applied for in the year

Number of research awards/ recognitions received by faculty and research fellows of the institute in the year

Number of PhDs awarded during the year

Percentage of faculty members invited as external experts/resource persons/reviewers/referees or any other significant research activities

4500000		 
1500000		 <del>,</del>
0		
0		
0		 
0		
0		 
1		
	-	
2		



Pow ered by <u>SurveyMonkey</u> Check out our <u>sample surveys</u> and create your ow n now !

# Section 3 NAAC Institutional Quality Sustenance and Development Survey Exit this survey

#### SECTION IV

This section deals with Student Mentoring and Support System existing in the institution. This includes student activities, mentoring, and opportunities for development and inclusive practices.

#### 27. Student Details and Support Mechanisms

The total intake of	400	
students for various courses (Sanctioned)		
Actual enrollment during the year	400	
Student dropout percentage during the year	0	
Success percentage in the final examination across the courses	95	
Number of academic distinctions in the final examination and percentage	6	
Number of students who got admitted to institutions of national importance	0	
Number of students admitted to institutions abroad	0	-
Number of students qualified in UGC NET/ SET	0	
Number of students qualified GATE/ CAT/ other examination	0	

5 1011

# 28. Does student support mechanism exist for coaching for competitive examinations?

Yes 💌

## 29. Student participation, if response is yes to Qn. 27

Number of students	150	
participated	L	

## 30. Does student counselling and guidance service exist?

Yes 💌

## 31. Student participation, if answer to Qn. 29 is yes

Number of students	400
participated	

#### 32. Career Guidance

Number of career guidance programmes organized	2
Percentage of students participated	100
in career guidance programmes	

## 33. Is there provision for campus placement?



#### 34. If yes to Qn. 32

Number of students participated in campus selection programmes	0
Number of students selected for placement during the year	0

## ACCOUNTS 35. Does gender sensitization program exist ?

No 💌

#### 36. If Answer is Yes to Qn 34

Number of	0	<u>×</u>
programmes		
organized		

#### 37. Student activities

Number of students participated in external cultural events	0
Number of prizes won by students in external cultural events	0
Number of cultural events conducted by the institute for the students	1
Number of students participated in international sports and games events	0
Number of students participated in national level sports and games events	0
Number of students participated in state level sports and games events	0
Number of students participated in university level sports and games events	20
Number of prizes won by students in international sports and games events	0
Number of prizes won by students in	0

www.surveymonkey.com/s.aspx?sm=mthPIK1zN2F7W5OL6ATqWbw9VfNP5J7YUdqWh2RUvmA%3d

national level sports

NIAAO Institutional O nt Survey

and games events	NAAC Institutional Quality Sustenance and Development
Number of prizes won by students in state level sports and games events	0
Number of prizes won by students in university level sports and games events	2
Number of sports and games events conducted by the institute for the	1

## 38. Composition of students

students

Percentage of Scheduled Caste	0
Percentage of Scheduled Tribe	98
Percentage of other backward communities	0
Percentage of women students	45
Percentage of physically challenged	0
Percentage of rural students	
Percentage of urban students	

#### **39. Scholarships and Financial Support**

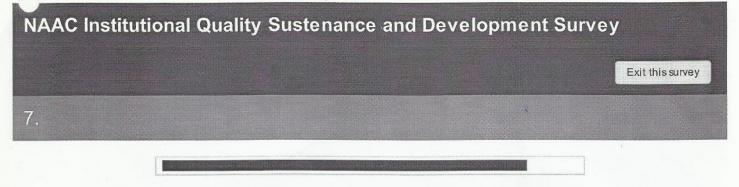
Number of students availing financial support from the institution	0
Amount disbursed as financial support from the institution	0
Number of students awarded scholarship from the institution	0
Number of students	

www.surveymonkey.com/s.aspx?sm=mthPIK1zN2F7W5OL6ATqWbw9VfNP5J7YUdqWh2RUvmA%3d

18 received notable national/international acheivements/recogni	NAAC Institutional Quality Susten	ance and Development Survey
40. Student initia	tives	
Number of community upliftment programmes initiated by students	1	
Number of literary programmes initiated by students	1	
Number of social action initiatives based on science / environment initiated by students	1	
Number of student research initiatives	0	

Prev

Pow ered by <u>SurveyMonkey</u> Check out our <u>sample surveys</u> and create your ow n now ! 12/14/13



#### SECTION V

This section surveys the Governance and Innovation at the institution related to quality management. The educational management strategies adopted and in practice for acheiving the objectives are focussed.

41. Whether perspective plan for overall developmental activities is created ?

- Yes
- 🔵 No

42. If the answer for Qn. 40 is Yes, is the plan implemented and monitored?

- Yes
- No No

43. Whether benchmarking is created for institutional quality management efforts?

- Yes
- 🖌 No

44. If the answer to Question 42 is Yes, please list the benchmarking in various areas of development in bullet format

45. Is a Management Information System (MIS) in place ?

- ) Yes
- 🗹 No

46. If answer to question 44 is Yes, please provide details of MIS applied to 1. Administrative procedures including finance

- 2. Student admission
- 3. Student records
- 4. Evaluation and examination procedures
- 5. Research administration
- 6. Others

(enter the respective details corresponding to the serial numbers)

#### 47. Existence of learning resource management

	Yes	No
e-database in library	0	S
ICT and smartclass room	S	Q
e-learning sources (e-Books, e- Journals)	S	0
Production of teaching modules	. 0	۲.
Interactive learning facilities	0	I

#### 48. Internal resource mobilization : Kindly provide the amount contributed

Research	50000
Consultancy and training	0
Student contribution	600000
Alumni contribution	0
Wellwishers	0

#### 49. Infrastructure and welfare spending: Please specify the amount

Amount spent for infrastructure development	0
Amount spent for student welfare	300000
Amount spent for staff welfare	0

#### 50. Is delegation of authority practiced

$\bigcirc$	Yes
7	No

#### 51. Does grievance redressal cell exist?

	Yes	No
Faculty	J	0
Students	I .	0
Staff	$\odot$	0

#### 52. Grievances received from faculty and resolved (Enter a number; 0 for nil)

Number of	0
grievances received	
Number of	0
grievances resolved	

53. Number of grievances received from students and resolved (Enter a number; 0 for nil)

Number of	0	
grievances received		
Number of	0	
grievances resolved		

54. Number of grievances received from other staff members and resolved (Enter a number; 0 for nil)

Number of	0	4	
grievances received	•		
Number of	0		
grievances resolved	L		

#### 55. Has the institution conducted any SWOT analysis during the year

0	Yes
I	No

#### 56. The SWOT analysis was done by internal or by external agency

Internal

External

J7. Kindly provide three identified strengths from SWOT Analysis (in bullet format)

NA			

58. Kindly provide three identified weaknesses from the SWOT analysis (in bullet format)

NA			
			1,

59. Kindly provide two opportunities identified from the SWOT analysis (in bullet format)

NA			
			1

60. Kindly provide two identified challenges/threats from SWOT analysis (in bullet format)

NA

61. Identify any significant progress made by the institution towards acheiving the goals and objectives during the year (list below in bullet format)

Application for autonomous status to the college is submitted to UGC.

62. How do you perceive the role of NAAC in the quality development of your institution (Suggestions in bullet format to be given below)

lt provide	guidance and direction	for overall	
developme	ent of the college		
			· · ·



Pow ered by **SurveyMonkey** Check out our sample surveys and create your ow n now !